

EXTERIOR DOORS

As the first and last impression, your door stands for your creativity and style. Welcome beauty and quality to your home with Simpson's comprehensive collection of exterior doors.

Simpson[®]



DOORS IN THIS SECTION ARE SHOWN IN DOUGLAS FIR WITH TEAK STAIN UNLESS OTHERWISE NOTED



NANTUCKET® COLLECTION

Nantucket Island is a place of great beauty that withstands the harsh coastal weather of the North Atlantic. That same resilient charm is expressed in the Nantucket[®] Collection by Simpson. Featuring a 10-year warranty, these doors combine weather-resistant wood species with a modified mortise-and-tenon construction technique. The result is a door that will retain its rugged beauty, regardless of what nature sends its way.









77860 FP

Shown in Douglas fir with 77260 sidelight with flat panels, optional shaker sticking and sea spray glass. Privacy Rating 5.

BEAUTY AND DURABILITY

Nicknamed "The Gray Lady" due to its regular foggy conditions, Nantucket is known for being historic, hardy and starkly beautiful. Windblown beaches and weather-beaten shingles are a way of life on this blustery island. This same spirit is reflected in our Nantucket[®] Collection...doors built to stand up to the elements while standing out, thanks to their classic design and unsurpassed craftsmanship.

EXTENDED WARRANTY

- 10-year warranty on doors made from Douglas Fir, Sapele Mahogany and Nootka Cypress
- No building overhang required

UNBEATABLE CONSTRUCTION

- Mortise-and-tenon joinery with face-driven pins
- Two-piece laminated stile-and-rail construction
- Divided lite doors made with SDL construction
- Design pressure ratings of DP50

Mortised Rail (available in Douglas Fir, Sapele Mahogany or Nootka Cypress) Mortised Stile (available in Douglas Fir, Sapele Mahogany or Nootka Cypress) Hardwood Tenon Matching Face Pin

WOOD SPECIES

You can choose from three wood species options. Because the grain patterns and color of natural wood will vary, your door will have a one-of-a-kind texture, warmth and personality.

• Available in Douglas Fir, Sapele Mahogany and Nootka Cypress









77130 RP Shown in Douglas fir



77144 RP Shown in nootka cypress



77132 FP Shown in sapele mahogany with optional shaker sticking



77664 FP Shown in Douglas fir with optional shaker sticking



77684 RP Shown in nootka cypress with 77663 sidelight



77660 FP Shown in sapele mahogany with optional shaker sticking



77944 FP Shown in nootka cypress with 77703 sidelight and optional P-516 glass. Privacy Rating 5.

RP 1-7/16" INNERBOND® DOUBLE HIP-RAISED PANEL FP 3/4" FLAT PANEL



77943 FP Shown in sapele mahogany with 77843 sidelight and optional shaker sticking



77504 FP Shown in Douglas fir with 77802 sidelight



77501 RP Shown in sapele mahogany with 77801 sidelight



77598 FP Shown in Douglas fir with 77599 sidelight and optional shaker sticking

DOOR OPTIONS INCLUDE (SEE SIMPSONDOOR.COM/OPTIONS):









Shown in sapele mahogany with

77804 sidelight and optional

shaker sticking

77508 FP Shown in nootka cypress



77103 Shown in Douglas fir with optional shaker sticking



77105 Shown in nootka cypress with optional shaker sticking



77082

77701 sidelight

Shown in Douglas fir with

77122 Shown in sapele mahogany with 77701 sidelight



77002 Shown in sapele mahogany



77015

Shown in Douglas fir with 77705 sidelight and optional shaker sticking and glue chip glass. Privacy Rating 6.



EXPLORE OUR ONLINE TOOLS AT SIMPSONDOOR.COM/DOORMAGINATION

🕼 TEST DRIVE A DOOR 🛛 🖺 GLASS TASTE TEST

WOOD SELECTOR





MASTERMARK[®] COLLECTION

Life is filled with amazing experiences that leave a lasting mark. And, there are certain decisions you can make for your home that will turn it into a one-of-a-kind living space. Choosing a door from our signature Mastermark® Collection will do just that. These masterful, quality doors will distinctly elevate your home. All Mastermark doors come with UltraBlock® Technology, which means a 5-year warranty and assures that your door makes a statement for years to come.





PILLAR POINT®

6903^{*} door, 6190^{*} (left) and 6191^{*} (right) sidelights shown in maple with black caming and optional shaker sticking. Privacy Rating 7.



TERRACE RIDGE® 6422 door, 6423 sidelight with black caming. Privacy Rating 5.



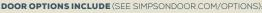
PAMPLONA® 6420* door, 6421* sidelight with black caming. Privacy Rating 8.

7 ANY

WOOD



COASTAL SURF® 6901* (left), 6902* (right) door with black caming. Privacy Rating 9.




CAMING

CHOICES

ANY

SIZE







*As viewed from exterior of home.



LOMBARD® 4914 door (left), 4915 door (right)





EMPRESS® ALEXANDRA 4302 door, 4322 sidelights with black caming. Privacy Rating 7.



QUEEN ANNE® 4608 door, 4609 sidelights shown in cherry with black caming. Privacy Rating 7.



LAREDO I 6494 door, 6497 sidelight. Privacy Rating 3.



SANTA FE 6470 door, 6471 sidelight shown ir knotty alder. Privacy Rating 3.



FULL BLOOM®

4612* door, 4613* (left) and 4614* (right) sidelights, 4778* transom with black caming. Privacy Rating 6.



CHATEAU MICHELLE

4583 door, 4586 sidelights with black caming. Privacy Rating 4.



STRATFORD ABBEY[™] 4073 door shown in

073 door shown in apele mahogany



STRATFORD® 4570 door, 4575 sidelights, 4775 transom with black caming. Privacy Rating 7.



BELLAIRE® 37598 door, 37599 sidelights with beveled glass



CATALINA I 7592 door, 7593 sidelights with beveled glass



COLONIAL VIII 3010 door



DESIGNER 9 DRESDEN 4155 door, 4052 sidelight with black caming. Privacy Rating 5.




TUDOR II 4041 door with operable speaking port



ARTIST COLLECTION®

Art is the concrete representation of our imagination. It's about bringing dreams to life. This is the inspiration behind our one-of-a-kind doors. The Simpson Artist Collection[®] is an anthology of unique, limited edition door designs by select artists. Simpson partners with the artist to bring "commissioned art to the masses." Our Artist Collection doors are for America's most discriminating homeowners.








4974* IG Shown in Douglas fir with optional rooftop glass. Privacy Rating 8.



4972* Shown in sapele mahogany with 4973 sidelight



4926* IG



4976* IG

4925* IG

DOOR OPTIONS INCLUDE (SEE SIMPSONDOOR.COM/OPTIONS):





JAMES L. CUTLER ARCHITECT

James Cutler, founding partner of Cutler Anderson Architects (1977 to present) has been known for his environmental and emotional sensitivity to place, institution, program, climate and cultural circumstance. This expertise lead him to design this exquisite collection of doors for Simpson.

For more information about Mr. Cutler, please visit cutler-anderson.com



4975 (LEFT), 4925 (RIGHT) Shown in Douglas fir

29

*As viewed from exterior of home.

CRAFTSMAN COLLECTION

Fine craftsmanship has been a cornerstone of American architecture for generations. This foundation of quality and attention to detail made this country great. Simpson's commitment to building


the best doors is as strong today as it was when we began over 100 years ago. Our Craftsman Collection allows you to capture the essence of this fine tradition, while making a statement that distinctly reflects your lifestyle. The difference is in the details. All Craftsman doors come standard with UltraBlock® Technology and a 5-year warranty.







6861 with 6175 sidelight



6821 door, 6784 transom, shown in sapele mahogany with silver caming. Privacy Rating 5.



TORRANCE® I

36833 door, 6173 sidelight, 9541 and 9510 dentil shelves with silver caming. Privacy Rating 5.

CORTEZ™ III 36872 door with 6172 sidelights and 6784 transom with silver caming. Privacy Rating 5.

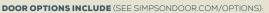


VALENCIA[™] II

36843 door with optional angled mutt, 6171 sidelights, 6787 transom, and 9541 dentil shelf with black caming. Privacy Rating 5.



AVONDALE® I 36852 door, 6174 sidelights, 9540 dentil shelf with black caming. Privacy Rating 5.





36942 door, 6177 sidelight with black caming. Privacy Rating 6.

UltraBlock® included.







RAVENNA™ I 6921 door with optional arched rail, 6177 sidelight, 6789 transom with black caming. Privacy Rating 5.



PALOMAR[™] II 36933 door, 6178 sidelight, 9541 and 9510 dentil shelves with black caming and optional shaker sticking. Privacy Rating 6.



CALIFORNIA POPPY® II 6962 door with optional angled mutt, 6181 (left) and 6184 (right) sidelights, 6781 transom with black caming. Privacy Rating 8.



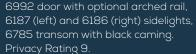
SCOTTSDALE CACTUS® III 6982 door, 6182 (left) and 6185 (right) sidelights, 6782 transom with black caming. Privacy Rating 7.



6801 with optional angled mutt, 6170 sidelight with clear insulated glazing



NORTHWEST GARDEN® II





FOUR SQUARE® II 6961* door, 6179* (left) and 6176* (right) sidelights, 6786* transom with black caming. Privacy Rating 5.



6802 Shown in hickory with clear insulated glazing



36863 6175 sidelights, 7751 transom with clear insulated glazing

DENTIL SHELF OPTIONS

Large tooth | 9541 dentil



Large tooth | 9510 sidelight dentil

Small tooth | 9540 dentil

CALIFORNIA POPPY® II

6962 door, 6181 sidelights shown in knotty alder with optional angled mutt and custom transom

The Parts

Y

130

33

BUNGALOW SERIES®

If you are looking to add charm and character to your home, choose the classic look of this collection. A fine, handcrafted product never goes out of style. And it almost always retains its value. This certainly holds true for our collection of Bungalow Series[®] doors. Offered with traditional beaded v-groove panels and divided lite construction, these doors are perfect for establishing that feeling of traditional comfort. All Bungalow Series doors come standard with UltraBlock[®] Technology and a 5-year warranty.







7218 TDL Shown in knotty alder with 37219 SDL/7219 TDL sidelight, 9541 and 9510 dentil shelves



37244 SDL 7244 TDL

6





37214 SDL 7214 TDL 37215 SDL/7215 TDL sidelight



7324



7306 Shown in quarter sawn red oak



TDL TRUE DIVIDED LITE CONSTRUCTION

SDL SIMULATED DIVIDED LITE CONSTRUCTION

37228 SDL 7228 TDL Shown in sapele mahogany

DOOR OPTIONS INCLUDE (SEE SIMPSONDOOR.COM/OPTIONS):






BUILDER'S ADVANTAGE[®] SERIES

A leaded glass door from our Builder's Advantage® Series makes a statement. The decorative glass and natural characteristics of wood provide a wealth of charm at an affordable price. This series delivers the distinct advantage of never having to compromise style to stay on budget. As with all Simpson doors, you can personalize the door by choosing from any wood species, as well as a wide selection of intricate glass panels. All Builder's Advantage Series doors come standard with UltraBlock® Technology and a 5-year warranty.







SCARBOROUGH® 6316 door, 6347 sidelight with black caming and optional shaker sticking. Privacy Rating 7.



PORTSMOUTH® 6366 door, 6347 sidelights, 6746 transom, with black camina. Privacy Rating 7.



SHELBURNE® 6542 door with brass caming. Privacy Rating 6.



PLYMOUTH® 6326 door with black caming. Privacy Rating 7



GREENWICH® 6356 door with black caming Privacy Rating 7.

DOOR OPTIONS INCLUDE (SEE SIMPSONDOOR.COM/OPTIONS):



EXETER® 6574 door with silver caming. Privacy Rating 6.



TUSCANY® 6514 door shown in poplar with silver caming. Privacy Rating 6.







When you have discerning taste, you put a lot of thought into the things you select in life. You strive to capture a smart design, as well as make smart decisions. Simpson's Selects Series is an array of charismatic doors, delivering great value, highlighted by a range of tasteful decorative glass configurations. Create a door that heeds your style, and your sensibility. Simpson Selects Series doors transform ordinary openings into attention-grabbing entryways. All Selects Series doors come standard with UltraBlock® Technology and a 5-year warranty.





VENETIA® II 4234 door, 4235 sidelights with black caming. Privacy Rating 7.



QUEEN ANNE® IV 4294 door with black caming. Privacy Rating 7.

DOOR OPTIONS INCLUDE (SEE SIMPSONDOOR.COM/OPTIONS).







Shown in western red cedar with bullion glass. Privacy Rating 5.







EMBARCADERO® II 4272 door with silver caming. Privacy Rating 5.



CONTEMPORARY EXTERIOR DOORS

Like the trees we use in our handcrafted wood products, contemporary design is living, adapting and ever changing. We are proud to offer this collection of Contemporary Doors that draws the best of modern design into the Simpson heritage. Enjoy clean lines, uncluttered looks and distinctive styles, all with the quality and craftsmanship you expect from us. So embrace the bold architectural features of modernism without sacrificing the warmth and durability of wood.







49900 with 49910 sidelights



49926 horizontal grain pattern



49901* IG Shown in sapele mahogany







0

Ā



49912* IG



ANY DOOR. ANY GLASS. Shown with optional Sable Glass

49903* IG





49904* IG Shown in maple



49914* IG

IG INSULATED GLAZING

DOOR PROFILES

RAISED L MOULDING (STANDARD)

SHAKER FLUSH (OPTIONAL)



DOOR OPTIONS INCLUDE (SEE SIMPSONDOOR.COM/OPTIONS):








49905 IG



49906 IG Shown in walnut



49907 IG with optional sea spray glass. Privacy Rating 5

49909 IG

ECHNOLOGY barrier

TERBARRIER®**T**I sondoor.com/water

WAT| simps



49919 IG



49973* Shown in maple

6

E





49918* IG









49900 with optional silver metal inlay



49970 with optional quatro glass. Privacy Rating 6



49926 Shown in cherry with optional silver metal inlay



49971



49920

Combines Douglas fir (horizontal grain) and sapele mahogany with optional silver metal inlay



49972





walnut and maple

Combines Douglas fir (horizontal grain) and sapele mahogany



49925 Combines Douglas fir and sapele mahogany

ANY WOOD



49921 Combines maple and walnut

PRIVACY RATING

E YOUR DOOR com/testdrive DRIVE indoor.o EST |

ULTRA BLOCK®

49952 Shown in walnut



ANY SIZE

ANY GLASS



and walnut



WATER BARRIER®

IG INSULATED GLAZING



49920

Shown in Douglas fir and sapele mahogany with UltraBlock[®] technology





49950 Top and bottom feature vertical grain and sides feature horizontal grain.



49955 Combines sapele mahogany and Douglas fir



4995149953Top and bottom feature
horizontal grain and sides
feature vertical grain.Combines
and walnut

6



49954 Combines mapl and walnut







49943*

49942*

6











49947*

49946*

ANY GLASS


DOOR OPTIONS INCLUDE (SEE SIMPSONDOOR.COM/OPTIONS):

ANY SIZE

49949*



49948*





CLEAR EDGE[™] TECHNOLOGY DOOR PROFILE








0

*As viewed from exterior of home.





49980

49981 Shown in cherry



49982*

49983*

0


R



7403 IG with 7813 sidelight



7404 IG Shown in cherry with 7814 sidelight and optional shaker sticking



7405 IG with 7815 sidelight and optional rain glass. Privacy Rating 7.



7406 IG with 7816 sidelight and optional shaker sticking



7407 IG Shown in white birch with 7817 sidelight and optional shaker sticking



7408 IG with 7818 sidelight and optional shaker sticking



7409 IG with 7819 sidelight and optional shaker sticking and P-516 glass. Privacy Rating 9.



7410 IG Shown in walnut with 7810 sidelight and optional shaker



7411 IG with 7811 sidelight



7427 IG with optional heavy water glass. Privacy Rating 4.



7421 IG with optional shaker sticking



EXPLORE OUR ONLINE TOOLS AT SIMPSONDOOR.COM/DOORMAGINATION





4945* IG with optional shaker sticking

4946* IG with optional shaker sticking



4947* IG with optional shaker sticking **4948*** IG with optional shaker sticking

TRADITIONAL EXTERIOR DOORS

There's a certain comfort in tradition. The passing down of skills and beliefs from generation to generation means you know exactly what to expect. Our traditional doors are made to be part of life's journey, no matter where it takes you. For over 100 years, Simpson has been engineering wood doors using the latest technologies. It's what we know. It's who we are. It's why you can expect the very best from every Simpson Traditional exterior door.





BARN DOORS







49865* (LEFT), 49866 * (RIGHT),



49858



49842 Shown in oak

49841 Shown in cherry 49852 Shown in knotty alder

RAISED PANEL DOORS



*As viewed from exterior of home.





FLAT PANEL DOORS



7220 Shown in knotty alder

7282

7230

7255

SHAKER SERIES FLAT PANEL DOORS




EXTERIOR FRENCH & SASH DOORS

The right doors can really make the view. French and Sash doors have been favorites of homeowners because they naturally connect living spaces with outdoor settings by allowing light to pass through.

Our Exterior French and Sash doors are made with your choice of Simulated Divided Lite (SDL) or True Divided Lite (TDL) construction, and can be specified with WaterBarrier[®] and UltraBlock[®] technology upgrades. So you'll maximize your view of the outdoors, while keeping the elements of nature at bay.



VIEW ALL **EXTERIOR FRENCH & SASH DOORS** *simpsondoor.com/exteriorfrenchandsash*



WATERBARRIER® TECHNOLOGY

WaterBarrier[®] technology helps preserve the beauty of your Simpson doors even in tough exposures subject to harsh weather. Available for virtually any Simpson exterior door, this innovation affords you superior water protection.

WaterBarrier combines a medium density overlay (MDO) over the exterior surface of the door with water-resistant glazing beads and bars for an exterior that's not only resistant to moisture, but provides a beautiful surface for paint. And when combined with any wood species on the inside, you can match your interior woodwork and keep the warmth and natural beauty that wood provides.



37944 WB Shown in Douglas fir with WaterBarrier® technology

ULTRABLOCK® TECHNOLOGY

A long time favorite of Simpson's most discriminating customers, UltraBlock[®] technology adds a water-resistant composite block in the bottom of the door stiles, where water infiltration can occur in a tough exposure. Our exclusive Weather SealTM process provides additional protection against moisture penetrating the bottom rail. It's our answer to the galoshes you splashed around in as a kid.

WATERBARRIER® TECHNOLOGY

Water-resistant glazing bead and SDL bars on exterior side. Wood bars on interior side.

Primed Medium Density Overlay for flat surfaces .

Innerbond[®] double hip-raised panels have a water-resistant primer

WEATHER SEAL[™] PROCESS Entire stile-and-rail joints coated and bonded to decrease the possibility of water infiltration

ULTRABLOCK® TECHNOLOGY

Composite block material finger-jointed into the bottom of the stiles

EXPLORE OUR ONLINE TOOLS AT SIMPSONDOOR.COM/DOORMAGINATION

EXCLUSIVE WEATHER SEAL[™] PROCESS

ULTRABLOCK® TECHNOLOGY

ULTRABLOCK TECHNOLOGY

5-year warranty and available for any 1-3/4" or 2-1/4" thick exterior door.

WATERBARRIER TECHNOLOGY

5-year warranty with no building overhang required and available for virtually any exterior door.

When ordering WaterBarrier technology, UltraBlock technology is always included.



 IG Shown in knotty alder with optional shaker sticking



 IG Wide layout



7037 IG



 SDL, IG TDL



 SDL, IG TDL



 SDL, IG TDL



 SDL, IG TDL



 SDL, IG TDL Shown in ponderosa pine



 SDL, IG TDL Shown in walnut



 SDL, IG / **7152** TDL Shown in hemlock with 37162 SDL/7162 TDL sidelights



 SDL, IG TDL







TDL



37156 SDL, IG 7156 TDL



IG



 SDL, IG TDL



 SDL, IG TDL







7403 IG with 7813 sidelight



7404 IG Shown in cherry with 7814 sidelight and optional shaker sticking



7405 IG with 7815 sidelight and optional rain glass. Privacy Rating 7.



7406 IG with 7816 sidelight and optional shaker sticking



7407 IG Shown in white birch with 7817 sidelight and optional shaker sticking

Book



ANY DOOR. **ANY GLASS.** Shown with optional P-516 Glass 71


7409 IG with 7819 sidelight and optional shaker sticking and P-516 glass. Privacy Rating 9.



7410 IG Shown in walnut with 7810 sidelight and optional shaker sticking



7411 IG with 7811 sidelight



7427 IG with optional heavy water glass. Privacy Rating 4.



with 7818 sidelight and optional

EXPLORE OUR ONLINE TOOLS AT SIMPSONDOOR.COM/DOORMAGINATION

TEST DRIVE A DOOR **GLASS TASTE TEST** WOOD SELECTOR

7408 IG

shaker sticking





7621* IG

7631* IG



37604* SDL, IG **37614*** SDL, IG **7604*** TDL **7614*** TDL



37626* SDL, IG 7626* TDL **37636*** SDL, IG **7636*** TDL












7501 IG Shown in sapele mahogany with 7801 sidelight



37504 SDL, IG **7504** TDL 37802 SDL/7802 TDL sidelight



37522 SDL, IG **7522** TDL Shown in knotty alder



37526 SDL, IG 7526 TDL



37528 SDL, IG **7528** TDL 37804 SDL/7804 TDL sidelight

VIEW ALL EXTERIOR FRENCH & SASH DOORS simpsondoor.com/exteriorfrenchandsash





37435 SDL, IG **7435** TDL



7031 IG

37635 SDL, IG 7635 TDL

0

37035 SDL, IG 7035 TDL



7118 IG Shown in maple with 7701 sidelight



37318 SDL, IG **7318** TDL 7701 sidelight



37998 SDL, IG **7998** TDL



7081 IG 7702 sidelight



37382 SDL, IG 7382 TDL



37682 SDL, IG 7682 TDL



37482 SDL, IO 7482 TDL



37570 SDL, IG **7570** TDL



2184 SG Double-hung sash w/ built-in screen



7571 IG with 37705 SDL/7705 TDL sidelights, 7751 transom



7008 IG Shown in oak with optional cross reed glass. Privacy Rating 9.











 IG Dutch door

 SDL, IG TDL



 SDL, IG TDL Dutch door



 SDL, IG TDL Dutch door





7118 IG Shown in maple Dutch door



37318 SDL, IG **7318** TDL Dutch door



37998 SDL, IG **7998** TDL Dutch door



7081 IG Dutch door



37682 SDL, IG **7682** TDL Dutch door



37482 SDL, IG **7482** TDL Dutch door




7114 IG Dutch door



7044 IG Dutch door



37444 / 7444 IG Dutch door



37644 / 7644 IG Dutch door with optional seedy baroque glass. Privacy rating 3.

DOORS INCLUDE THESE OPTIONS (SEE SIMPSONDOOR.COM/OPTIONS):








IG with 7702 sidelight



 SDL, IG TDL



 SDL, IG TDL



 SDL, IG TDL Shown in ponderosa pine

with 37752 transom and WaterBarrier® and UltraBlock® technologies






37664 SDL, IG **7664** TDL with 37663 SDL/7663 TDL sidelight





7660 TDL

37662 SDL, IG 7662 TDL





37662 Shown in Douglas fir with 37663 sidelights and UltraBlock[®] technology

